

HPC Architectures

Types of resource currently in use















Outline

- Shared memory architectures
- Distributed memory architectures
- Distributed memory with shared-memory nodes
- Accelerators
- What is the difference between different Tiers?
 - Interconnect
 - Software
 - Job-size bias (capability)









Shared memory architectures

Simplest to use, hardest to build









Shared-Memory Architectures

- Multi-processor shared-memory systems have been common since the early 90's
 - originally built from many single-core processors
 - multiple sockets sharing a common memory system
- A single OS controls the entire shared-memory system
- Modern multicore processors are just shared-memory systems on a single chip
 - can't buy a single core processor even if you wanted one!

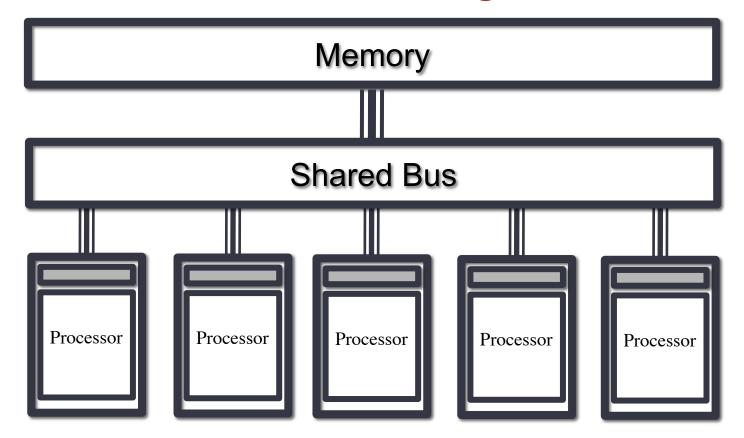








Symmetric Multi-Processing Architectures



All cores have the same access to memory, e.g. a multicore laptop

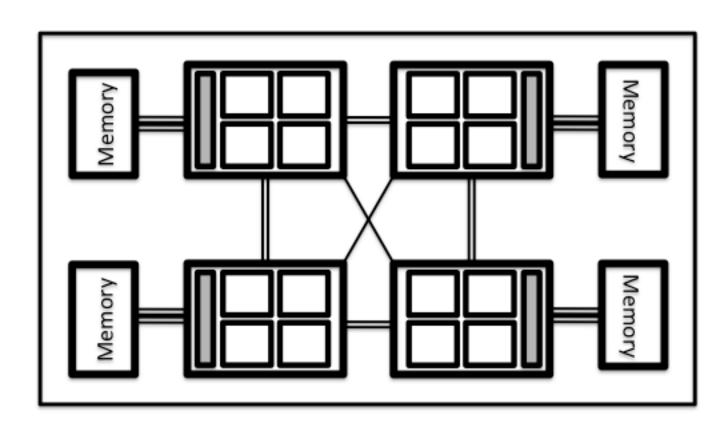








Non-Uniform Memory Access Architectures



Cores have faster access to their own local memory









Shared-memory architectures

- Most computers are now shared memory machines due to multicore
- Some true SMP architectures...
 - e.g. BlueGene/Q nodes
- ...but most are NUMA
 - Program NUMA as if they are SMP details hidden from the user
 - all cores controlled by a single OS
- Difficult to build shared-memory systems with large core numbers (> 1024 cores)
 - Expensive and power hungry
 - Difficult to scale the OS to this level









Distributed memory architectures

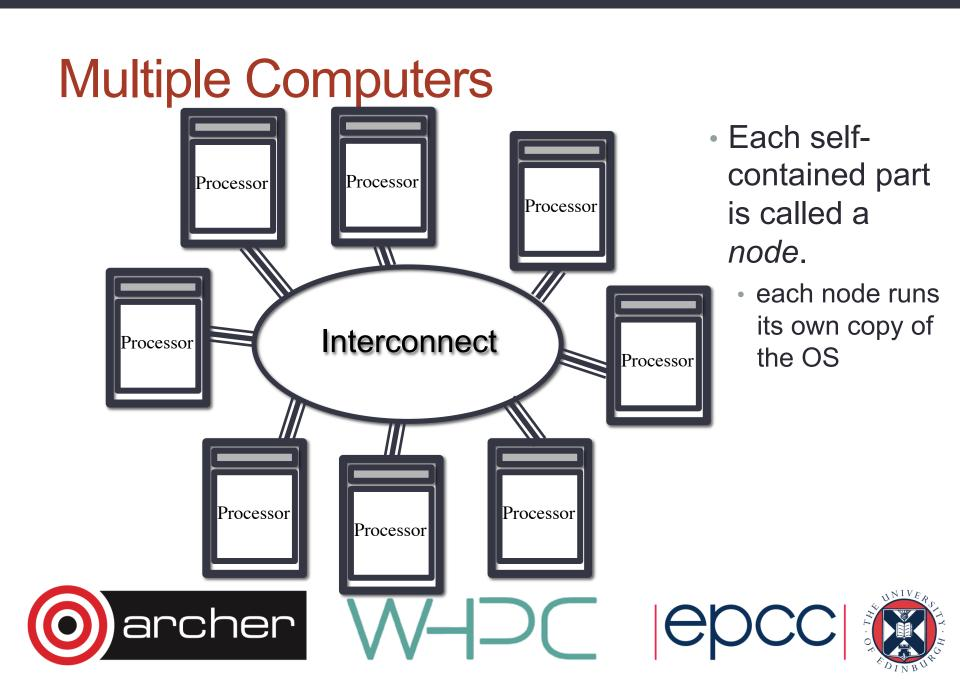
Clusters and interconnects











Distributed-memory architectures

- Almost all HPC machines are distributed memory
- The performance of parallel programs often depends on the *interconnect* performance
 - Although once it is of a certain (high) quality, applications usually reveal themselves to be CPU, memory or IO bound
 - Low quality interconnects (e.g. 10Mb/s 1Gb/s Ethernet) do not usually provide the performance required
 - Specialist interconnects are required to produce the largest supercomputers. e.g. Cray Aries, IBM BlueGene/Q
 - Infiniband is dominant on smaller systems.
- High bandwidth relatively easy to achieve
 - low latency is usually more important and harder to achieve









Distributed/shared memory hybrids

Almost everything now falls into this class

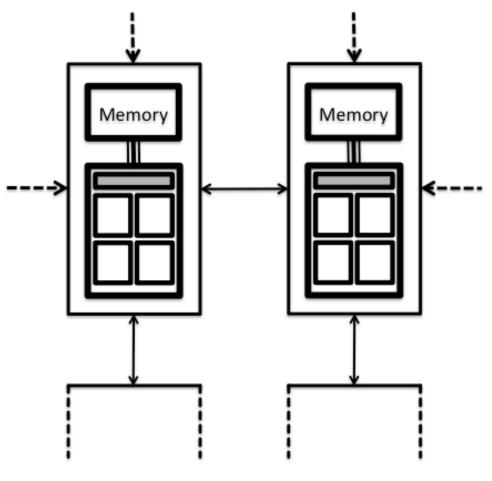








Multicore nodes



- In a real system:
 - each node will be a shared-memory system
 - e.g. a multicore processor
 - the network will have some specific topology
 - · e.g. a regular grid

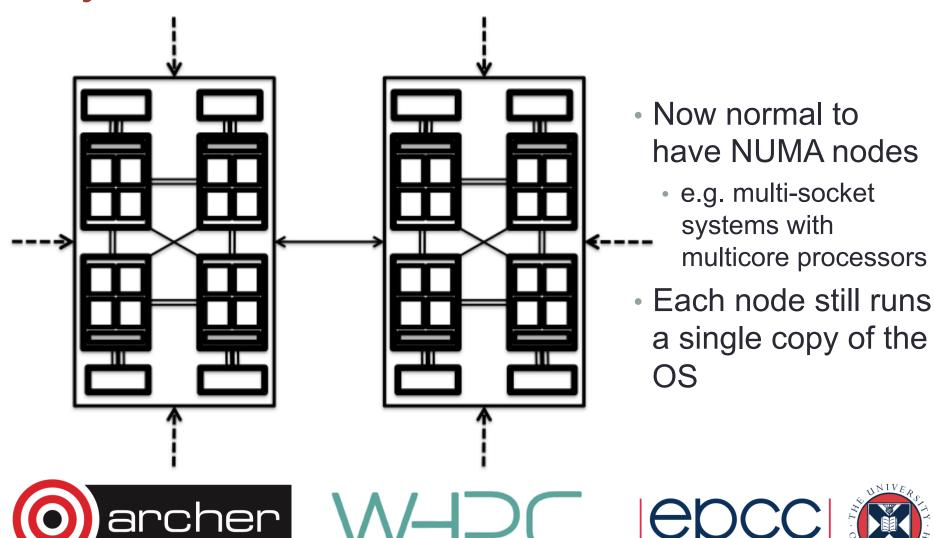








Hybrid architectures



Hybrid architectures

- Almost all HPC machines fall in this class
- Most applications use a message-passing (MPI) model for programming
 - Usually use a single process per core
- Increased use of hybrid message-passing + shared memory (MPI+OpenMP) programming
 - Usually use 1 or more processes per NUMA region and then the appropriate number of shared-memory threads to occupy all the cores
- Placement of processes and threads can become complicated on these machines









Example: ARCHER

- ARCHER has two 12-way multicore processors per node
 - 2 x 2.7 GHz Intel E5-2697 v2 (Ivy Bridge) processors
 - each node is a 24-core, shared-memory, NUMA machine
 - each node controlled by a single copy of Linux
 - 4920 nodes connected by the high-speed ARIES Cray network











Accelerators

How are they incorporated?









Including accelerators

- Accelerators are usually incorporated into HPC machines using the hybrid architecture model
 - A number of accelerators per node
 - Nodes connected using interconnects
- Communication from accelerator to accelerator depends on the hardware:
 - NVIDIA GPU support direct communication
 - AMD GPU have to communicate via CPU memory
 - Intel Xeon Phi communication via CPU memory
 - Communicating via CPU memory involves lots of extra copy operations and is usually very slow









Comparison of types

What is the difference between different tiers?










HPC Facility Tiers

 HPC facilities are often spoken about as belonging to Tiers



Summary

- Vast majority of HPC machines are shared-memory nodes linked by an interconnect.
 - Hybrid HPC architectures combination of shared and distributed memory
- Most are programmed using a pure MPI model (more later on MPI).
 - Does not really reflect the hardware layout
- Shared HPC machines span a wide range of sizes:
 - From Tier 0 Multi-petaflops (1 million cores)
 - To workstations with multiple CPUs (+ Accelerators)







