



ARCHER Single Node Optimisation

Introduction to performance optimisation

Slides contributed by Cray and EPCC





Overview

- Why do we optimise
- What is performance optimisation
- When do we optimise
- The optimisation cycle
- Trends in computer architecture
- Types of optimisation





Why?

- Large computer simulations are becoming common in many scientific disciplines.
- These often take a significant amount of time to run.
 - Sometimes they take too long.
- There are three things that can be done
 - Change the science (compromise the research)
 - Change the computer (spend more money)
 - Change the program (this is performance optimisation)





What?

- There are usually many different ways you can write a program and still obtain the correct results.
- Some run faster than others.
 - Interactions with the computer hardware.
 - Interactions with other software.
- Performance optimisation is the process of making an existing working computer program run faster in a particular Hardware and Software environment.
 - Converting a sequential program to run in parallel is an example of optimisation under this definition!





When?

- Performance optimisation can take large amounts of development time.
- Some optimisations improve program speed at the cost of making the program harder to understand (increasing the cost of future changes)
- Some optimisations improve program speed at the cost of making the program more specialised and less general purpose.
- It is always important to evaluate the relative costs and benefits when optimising a program
 - This requires the ability to estimate potential gains in advance





Example:

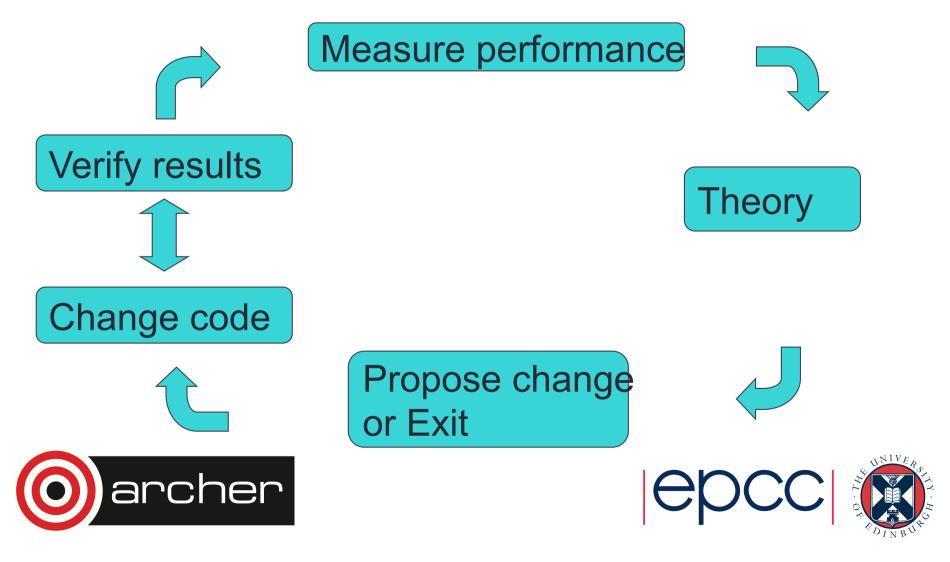
- Lattice QCD
 - Simulation of the underlying theory of particle physics.
- Requires very large amounts of computer time.
 - A single simulation can take months of supercomputer time.
- Over 90% of the runtime is in a very small number of kernel routines
 - Almost any amount of optimisation effort expended on the kernel routines will be justified.





How?

• Performance optimisation usually follows a cycle:



Measuring performance

- It is not enough to just measure overall speed
 - You need to know where the time is going.
- There are tools to help you do this
 - They are called profiling tools.
- They give information about:
 - Which sections of code are taking the time
 - Sometimes line by line but usually only subroutines.
 - Sometimes the type of operation
 - memory access
 - floating point calculations
 - file access
- Make sure you understand how variable your results are
 - Are the results down to my changes or just random variation?





Input dependence

- Many codes perform differently with different input data.
- Use multiple sets of input data when measuring performance.
- Make sure these are representative of the problems where you want the code to run quickly.



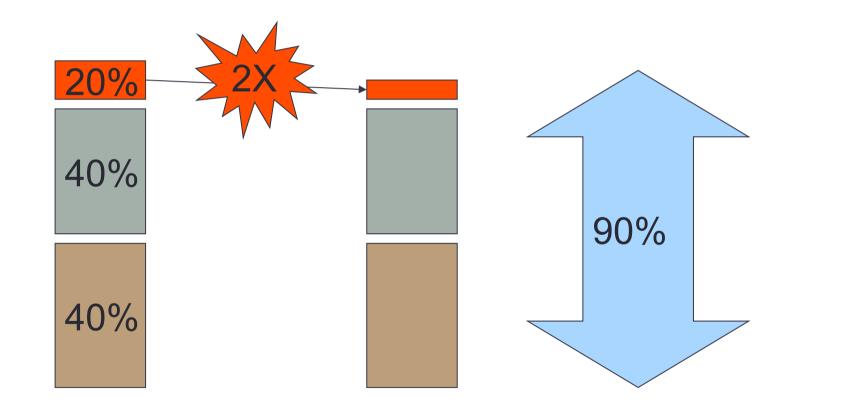


Only optimise important sections

- Its only worth working on parts of the code that take a lot of time.
- Large speed-up of unimportant sections have little impact on the overall picture.
 - Amdahl's law is this concept applied to parallel processing.
 - Same insight applies to other forms of optimisation.











Theory

- Optimisation is an experimental process.
- You propose reasons why a code section is slow.
- Make corresponding changes.
- The results may surprise you
 - Need to revise the theory
- Never "optimise" without measuring the impact.





Exit?

- It is important to know when to stop.
- Each time you propose a code change consider:
 - The likely improvement
 - Code profile and Amdahl's law helps here.
 - Take account of how long much use you expect for the optimised code. Single use programs are rarely worth optimising.
 - The likely cost
 - Programming/debugging time.
 - Delay to starting simulation
 - "Damage" to the program





Changing code

- Many proposed changes will turn out not be useful.
- You may have to undo your changes.
 - At the very least keep old versions
 - Better to use revision control software.
- Always check the results are still correct !!
 - No point measuring performance if the results are wrong
 - A good test framework will help a lot





Damaging code

- Performance changes can damage other desirable aspects of the code.
 - Loss of encapsulation.
 - Loss of clarity
 - Loss of flexibility
- Think about down-side of changes.
- Look for alternative changes with same performance benefit but less damage.





Back-tracking

- Just because a code change made the code faster does not mean you have to keep it.
- Some performance problems can be addressed in many different ways.
 - Cache conflicts can be addressed by array padding or loop reordering.
 - Loop re-ordering is often the cleaner solution but will give little benefit once the arrays have been padded.
 - Be prepared to back-track and apply optimisations to earlier versions.
- If you find a code change with good speed-up
 - Ask how you can persuade the compiler to make an equivalent change.







- Optimisation tunes a code for a particular environment
 - Not all optimisations are portable.
- Optimisation is an experimental process.
- Need to think about cost/benefit of any change.
- Always verify the results are correct.





Experimental frameworks

- Like any experiment, you need to keep good records.
- You will be generating large numbers of different versions of the code.
 - You need to know exactly what the different version were.
 - How you compiled them.
 - Did they get the correct answer.
 - · How did they perform.
- You may need to be able to re-run or reproduce your experiments
 - You discover a bug
 - A new compiler is released
 - A new hardware environment becomes available.
 - Etc.





Making things easier

- Keep everything under version control (including results)
- Script your tests so they are easy to run and give a clear yes/no answer.
- Write timing data into separate log-files in easily machine readable format.
- Keep notes.





Types of optimisation

- Compiler Optimisation
- Auto Tuning
- Hand Optimisation





Compiler Optimisation

- Automatic Optimisation performed by the compiler.
- Compiler takes the source code you give it and tries to find best machine code implementation for the target hardware.
 - Compiler only has limited information about the target hardware
 - Constrained by the source code you give it. Can only make changes allowed within the language specification.
 - Compiler is not intelligent but is much better at some kinds of optimisation than a human programmer.
 - Compiler can afford to optimise the entire program.





Auto tuning

- Experiment driven automatic optimisation.
- A wide range of possible implementations are run on the target hardware to determine the fastest.
 - Different implementation parameters
 - Alternative algorithms.
- May be pure run-time parameters or may generate new source code for each experiment.
- Can only look at the options coded into the auto-tuning.
- Usually specific to one application or library.
- Augments compiler based optimisation.





Hand optimisation

- Changing the source code to improve performance.
- Used to augment compiler/auto-tuning, not as a substitute.
 - Compiler and auto-tuning code is part of the environment you optimise for.





Architecture trends

- Optimisation is the process of tuning a code to run faster in a particular Hardware and Software environment.
- The hardware environment consists of many different resources
 - FPU
 - Cache
 - Memory
 - I/O
- Any of these resources could be the limiting factor for code performance
 - Which one depends on the application





CPU resources

- In the early days of computing memory accesses were essentially free.
 - Optimisation consisted of reducing the instruction count.
- This is no longer the case, and is getting worse
 - CPU performance increases at approx. 80% per year (though recently this has been due to increasing core count rather than clock speed)
 - memory speed increases at approx. 7% per year
- Most HPC codes/systems are memory bandwidth limited.





Commercial factors

- Computer design is all about balancing performance and cost.
 - We know how to build faster computers than we can afford.
- Cheaper technologies used where "good enough"
- HPC computing is a very small market compared to desktop/business systems.
 - HPC systems are often built out of components designed for a different purpose.
 - Economies of scale make mainstream technology cheaper





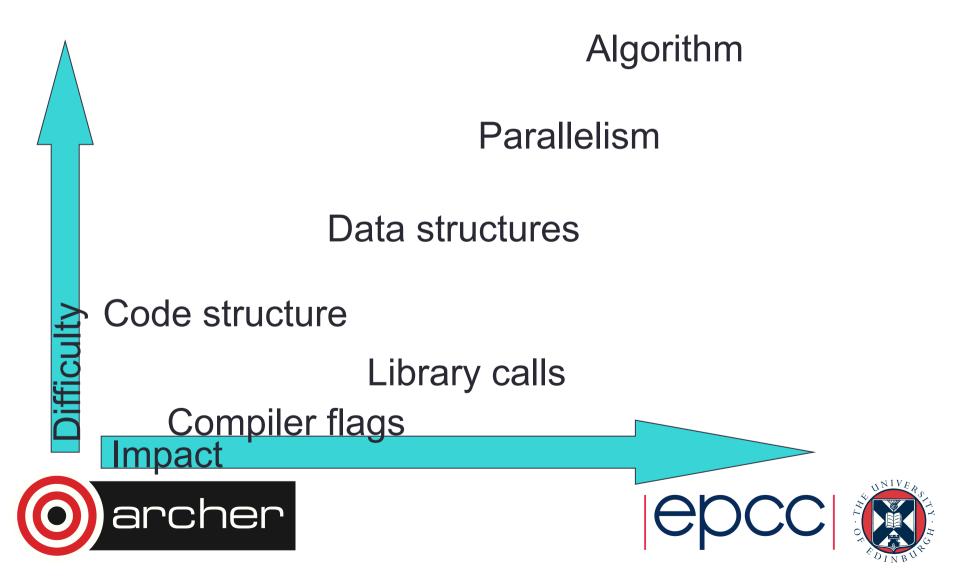
Manufacturing trade-off example

- Processors need complex manufacturing processes
 - E.g. many metal layers.
 - Expensive to manufacture
- DRAM can be manufactured on a much simpler process.
 - Fewer metal layers
 - Much less expensive
- DRAM and processors are manufactured as separate components for cost reasons.
 - Simple DRAM process force interface to be simple too.
 - Separation of RAM and processor impacts performance





Types of optimisation



Compiler flags

- Easiest thing to change are the compiler flags
- Most compilers will have good optimisation by default.
 - Some compiler optimisations are not always beneficial and need to be requested explicitly.
 - Some need additional guidance from user (e.g. inter-file in-lining)
 - Some break language standards and need to be requested explicitly
 - E.g. a/2 -> a*0.5 is contrary to Fortran standard but is usually safe.
 - Usually worthwhile to read compiler manual pages before optimising.





Debugging flags

- Most compilers have flags to enable debugging
- Traditionally debugging flags disable some optimisations
 - this is to make it easier to associate machine instructions with lines of source code.
- Many compilers now support optimisation and debugging together
 - May have alternative flags to allow some debugging with optimisation enabled.





Library calls

- The easiest way to make a big impact on code performance is to re-use existing optimised code.
- Libraries represent large amount of development effort
 - Somebody else has put in the effort so you don't have to,
- Code libraries exist for commonly used functionality (e.g. linear algebra, FFTs etc.).
 - Often possible to access highly optimised versions of these libraries.
 - Even if the application code does not use a standard library it is often easy to re-write to use the standard calls.





Using libraries

- Don't just use libraries blindly.
- Read the documentation.
 - Learn what the library is capable of.
 - Libraries often have multiple ways of doing the same thing. You need to understand which is best for your code.
- Many modern libraries support auto-tuning.
 - Can run internal experiments to automatically optimise the implementation for a given problem.
 - Application programmer needs to cooperate on this.





Algorithm

- The biggest performance increases typically require a change to the underlying algorithm.
 - Consider changing an O(N) sort algorithm to a O(log(N)) algorithm.
 - This is a lot of work as the relevant code section usually needs a complete re-write.
- A warning
 - The complexity of an algorithm O(N), O(log(N)), O(N log(N)) etc. is related to number of operations and is not always a reliable indication of performance.
 - Pre-factor may make a "worse" algorithm perform better for the value of N of interest.
 - The "worse" algorithms may have much better cache re-use





Data structures

- Changing the programs data structures can often give good performance improvements
 - These are often global changes to the program and therefore expensive.
 - Code re-writing tools can help with this.
 - Easier if data structures are reasonably opaque, declared once
 - objects, structs, F90 types, included common blocks.
 - As memory access is often the major performance bottleneck the benefits can be great.
 - Improve cache/register utilisation.
 - Avoid pointer chasing
 - May be able to avoid memory access problems by changing code structure in key areas instead.





Code structure

- Most optimisations involve changes to code structure
 - Loop unrolling
 - Loop fusion
 - routine in-lining.
- Often overlap with optimisations attempted by the compiler.
 - Often better to help the compiler to do this than perform change by hand.
- Easier to implement than data changes as more localised.
 - Performance impact is often also smaller unless the code fragment is a major time consumer.
- Performance improvement often at the expense of code maintainability.
 - Try to keep the unoptimised version up to date as well.





Parallelism

- Parallel computing is usually an optimisation technique
 - Multiple processors are used to improve run-time
- Multiple cores within a node
 - Can be exploited by running one MPI process per core
 - May be better to run fewer MPI processes and use threads (e.g. OpenMP) to make use of the other cores.





Summary

- There are many ways to optimise a program
 - need to select the most appropriate for the situation
 - doing nothing is an option
- Must always weigh the benefit (faster execution) against costs:
 - programmer effort
 - loss of maintainability
 - loss of portability
- Performance measurement, analysis and testing are key parts of the process.



